

PUMP TYPE AS



AS - 11 - Ed 24 - April 2024

This is a general specification leaflet; for specific applications not covered herein, contact Suntec.

The SUNTEC **AS** oil pump has a built in solenoid valve which controls the regulator cut-off valve giving fast cut-off and cut-on function independent of the rotational speed.

COMPATIBILITY

- Domestic oil, HVO, B100 (biofuel blend with the addition up to 100% FAME, as defined in DIN SPEC 51603-6 and EN 14214), kerosene.
- One or two-pipe system.

PUMP OPERATING PRINCIPLE

The gear set draws oil from the tank through the built-in filter and transfers it to the valve that regulates the oil pressure to the nozzle line. All oil that does not go through the nozzle line will be dumped through the valve back to the return line in two pipe installation or, if it is a one-pipe installation, back to suction port in the gear set. In that case, the by-pass plug must be removed from the return port, and the return port sealed by steel plug and washer.

The solenoid valve of the AS pump is of the "normally opened" type.

When the solenoid valve is non-activated, the by-pass channel between the pressure and return sides of the valve is open. No pressure will then be built up to open the valve; it does not matter which speed the gear set has.

When the solenoid is activated, this by-pass channel is closed and because of the full speed of the gear set, the pressure necessary to open the valve will be built up very rapidly, which gives a very sharp cut-on function.

Cut-off

When the burner stops, the solenoid opens the by-pass at the same moment, which drains all the oil down to the return, and the nozzle valve closes immediately. This gives a very sharp cut-off function.

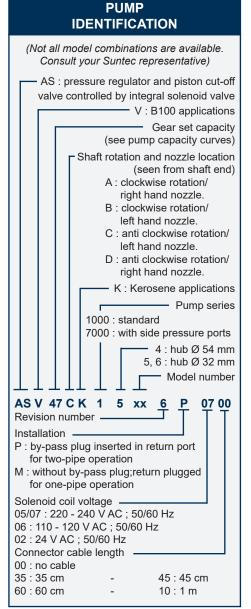
The cut-on and cut-off can be actuated regardless of motor speed and have an extremely fast response.

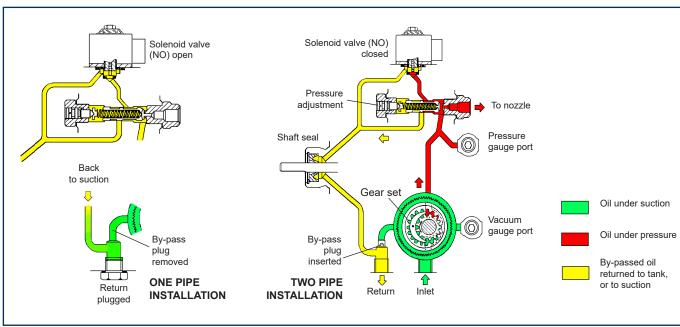
When the solenoid is not activated, the torque requirement is low up to full motor speed.

Bleed

Bleeding in two pipe operation is automatic, but it may be accelerated by opening a pressure port.

In one pipe operation, a pressure port must be opened to bleed the system.





TECHNICAL DATA

General

Mounting	Flange or hub mounting according to EN 225.	
Connection threads	cylindrical according to ISO 228/1.	
Inlet and return	G 1/4 (with facilities for conical sealing on revision 6)	
Nozzle outlet	G 1/8	
Pressure gauge ports	G 1/8	
Vacuum gauge port	G 1/8	
Valve function	Pressure regulation and cut-off*.	
*cut-off function only assured for	model pressure range.	
Strainer	open area : 6 cm² - opening size : 150 μm.	
Shaft	Ø 8 mm according to European standard EN 225.	
By-pass plug	inserted in return port for two-pipe system;	
	to be removed with a 4 mm Allen key for one pipe system.	
Weight	1,1- 1,5 kg (depending on the model).	

Hydraulic Data

Torque (@ 45 rpm)

Gear size	Nozzle pressure range*	Factory setting		
20/47	7 - 14 bars @ 5 cSt	9 or 10 bars		
57	7 - 14 bars @ 5 cSt	9 bars		
67	10 - 15 bars @ 5 cSt	10 bars		
47K/57K	7 - 14 bars @ 1,8 cSt	9 bars		
67K	10 - 15 bars @ 1,8 cSt	10 bars		
* other ranges available on request, refer to the specified range of the particular fuel unit.				
Operating viscosity	2 - 12 mm ² /s (cSt) for AS 20/47/57/	2 - 12 mm²/s (cSt) for AS 20/47/57/67		
	1,25 - 12 mm ² /s (cSt) for AS 47K/5	7K/67K		
Oil temperature	0 - 60°C in the pump.			
Inlet pressure	2 bars max.			
Return pressure	2 bars max.			
Suction height	0,45 bars max. vacuum to prevent air separation from oil.			
Rated speed	3600 rpm max. for AS 20/47/47K/5	3600 rpm max. for AS 20/47/47K/57/57K		
	2850 rpm max for AS 67/67K			

Solenoid valve characteristics

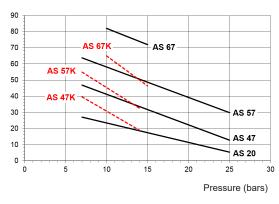
Solelloid valve characteristics		
Voltage	220-240 or 110-120 or 24 V; 50/60 Hz.	
Consumption	9 W max.	
Coil Code*	Ambient temperature	
06/02/05	0 - 60 °C	
07	0 - 80 °C	
* Refer to "Pump identification	on - solenoid coil voltage".	
Maximum pressure	25 bars	
Certified	TÜV Nr. stamped on pump cover.	
Protection class	IP 54 according to EN 60529, when used with SUNTEC	
	connector cable.	

0,10 N.m for AS 47/47K/57/57K

0,12 N.m for AS 67/67K

Pump capacity

Capacity (L/h)



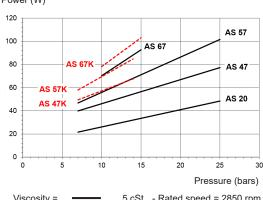
Viscosity = 5 cSt - Rated speed = 2850 rpm 1,8 cSt

Data shown take into account a wear margin.

Do not oversize the pump when selecting the gear capacity.

Power consumption

Power (W)




Viscosity = 5 cSt - Rated speed = 2850 rpm 1,8 cSt

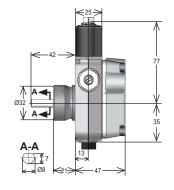
PUMP DIMENSIONS (in mm)


Examples show "C" rotation and nozzle outlet.

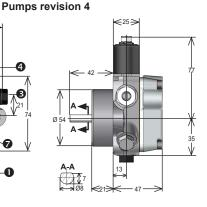
Pumps revision 6

0,09 for AS 20









118° Ø8

Inlet **1** and Return **2**with direct sealing
for revision 6
(sealing with washers
can also be used)

- Suction
- Return and internal by-pass plug
- Nozzle outlet
- Pressure gauge port
- S Vacuum gauge port
- Pressure port (only for "7000" series)
- 6 Pressure adjustment